

# 4-20mA Current Loop Isolator

ISO 4-20mA(0-20mA) Analog Signal Isolator

#### **Features Applications** •4-20mA current input/output, high precision 4-20mAsignal long-distance transmission (distortion < 0.2%) industrial site • High linearity in the full span(non-linearity<0.2%). • PLC, DCS analog signals data acquisition and • Isolation between signal input and output: 3KV or isolation 6KVDC Ground loop elimination •Low impedance (volt. drop<2V), no external Transmission and Monitoring signals instruments or power supply required. instruments and meters, sensors, etc • SIP 12Pin small size, UL94V-0 standard for flame Analog signal data acquisition, isolation and long retardant encapsulation. distance non-distortion transmission. Monitor and control electrical instruments and •4-20mA signal extra-wide range volt. Input (8.5~28VDC). meters, medical equipments, isolated safety bar. • Frequency response (small signal band-width): • Isolated safety bar in rail transit DC high voltage

### **Generalization:**

2KHZ (lo=20mA)

**SunYuan** SIP12 Pin current loop isolated module: ISO 4-20mA module is a kind of single-chip two-wire isolated interface IC chip. Inside the IC, there are current signal modulation circuit, magnetoelectric isolation transform circuit and signal reduction demodulation circuit,etc. The low input equivalent resistance makes the IC module achieve wide range input voltage (8.5~28VDC) to realize the long-distance, non-distortion transmission of signals without external power supply. By adopting SMD technological structure and new isolation technology, the modules posses the features: 3KVDC isolation between signal input and output (total isolation type), and operates in normal in abominable industrial conditions like wide temperature, humidity and vibration.

monitoring

### **Maximum Rated Values:**

(If exceed the value below, may cause irremediable defect.)

Industrial operating temperature: - 45°C ~ + 85°C

,	,
Continuous Isolation Volt.:	3KVDC/rms
Input Signal Volt. (Max.):	32VDC
Operating Ambient Temp.:	- 45℃ ~ + 85℃
Welding Temp.(<10S):	+300°C
Output Short-circuit Time:	Main-tenability

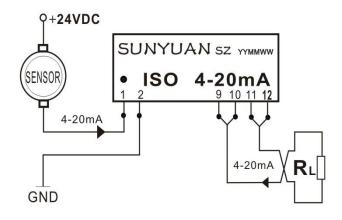
### **General Technical Parameters:**

Accuracy, linearity error grade 0.1, 0.2	Hysteresis error < 0.5%
Auxiliary power No	Isolation signal input and output
Operating Temp	Insulation Resistance≥20MΩ
Operating Humidity10~90% (no condensation)	Withstand Voltage 3KV(60HZ/S), leak current
	1mA
Storage Temp	Impact Resistance Volt 3KV, 1.2/50us (peak
	value)

# Specifications:

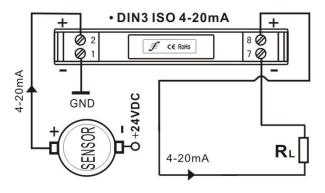
Parameter	Conditions	Min.	Typical Value	Max.	Unit
Isolation Volt. AC, 60Hz	10S	1000	2500	6000	Vrms
Insulation Impedance			1012  1		ΩllPf
Leak current	240Vrms, 60Hz		0.5		uA
Temp. Drift	-45~+85℃		±50	±100	PPm/℃
Non-linearity	In range of full span		±0.1	±0.2	%FSK
Input Signal Volt. Range		7.5	12	32	V
Output Linearity Range		0	4	20	mA
Output Current lo		0.1		40	mA
Output Voltage Drop Voh	lo=20mA		2		V
Output Signal Ripple			5		mV
Frequency Response (small signal bandwidth)	Io=20mA		2		KHz

# **Typical Applications:**



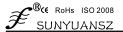


ISO 4-20mA Signal Isolator IC Typical Connection Diagram





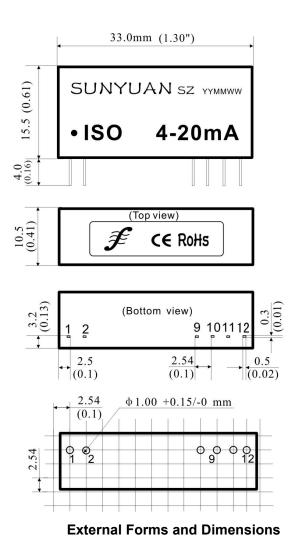
DIN3 ISO 4-20mA Signal Isolator Typical Application Diagram

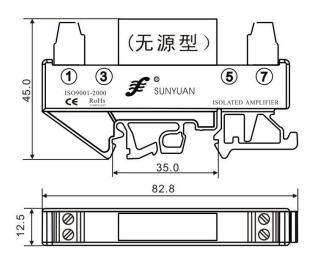


### **PIN Description:**

PIN	PIN Definition		
1	lin+	Signal Input	
2	GND	Signal Input	
3~8		Null	
9	lo-	Signal Output	
10	lo-	Signal Output	
11	lo+	Signal Output	
12	lo+	Signal Output	

### **Outline Dimensions:**





**Note:** The data sheet is subject to change without notice.